



Fund Characteristics

AUM	\$ 52.97 Mln
Fund Launch date	16/11/2015
Share Class Launch Date	16/11/2015

ISIN	LU1305479401
Reference currency	USD
Legal structure	SICAV
Domicile	LU
European Passport	Yes
Countries of registration	

AT, BE, CH, DE, DK, ES, FI, FR, GB, IT, LU, NL,

NO, PT, SE, SG Risk Indicator (SRI) SFDR Classification

Fund Manager Deputy Jean - Philippe Donge Maxime Smekens





Management Company

BLI - Banque de Luxembourg Investments 16, Boulevard Royal L-2449 Luxembourg Tel: (+352) 26 26 99 - 1 www.bli.lu

Dealing & Administrator Details

UI efa S.A.	
Telephone	+352 48 48 80 582
Fax	+352 48 65 61 8002
Dealing frequency	daily ¹
Cut-off-time	12:00 CET
Front-load fee	max. 5%
Redemption fee	none
NAV calculation	daily¹
NAV publication	www.fundinfo.com

¹ Luxembourg banking business day

Investment Objective

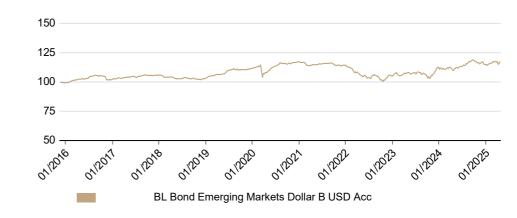
The fund's objective is to achieve capital appreciation with moderate volatility. It is mainly invested in bonds issued by sovereign, quasi-sovereign or parastatal issuers in emerging countries.

Incidental investments in bonds issued by private issuers in emerging countries and by government and private issuers in industrialised countries are also permitted. The Fund's strategy is geared towards sustainable and responsible investment, with two main focuses: investing at least 10% of the portfolio's net assets in impact bonds, and optimising the ESG rating of traditional sovereign issues and corporate bonds. The fund is committed to investing at least 30% of its assets in sustainable assets.

- Moderate exposure to emerging market debt risk;
- Portfolio managed from the perspective of a US dollar investor;
- Investments in issuers with stable or improving credit quality;
- · Focus on US dollar denominated issues with opportunistic investments in local currencies;
- · Medium to long-term investment horizon;
- · Added value through active management of duration, including the use of futures;
- · Non-benchmarked management resulting in significant deviations from the initial investment universe;
- · Particular attention paid to reducing downside risk;
- · Strategy combining several sustainable and responsible investment approaches

Fund Performance

Past performance does not predict future returns. Investors are also invited to consult the performance chart disclosed in the key information document of the shareclass.



Yearly Performance	YTD	202	4 20	23 202	2021	2020
B USD Acc	2.1%	2.19	6 7.2	2% -8.1	% -2.7%	5.2%
Cumulative Performance		1 Month	1 year	3 years	5 years	Since launch
B USD Acc		0.1%	6.6%	10.8%	7.8%	17.8%
Annualized Performance			1 year	3 years	5 years	Since launch
B USD Acc			6.6%	3.5%	1.5%	1.8%
Annualized Volatility			1 year	3 years	5 years	Since launch
B USD Acc			4.7%	5.0%	4.3%	4.2%





Summary Statistics

Yield To Maturity	5.7%
Modified Duration	4.8
Average Maturity	7.0 Years
Average Rating (BLI)	BBB+
Number Of Issuers	41

Top Holdings Bond Portfolio

# holdings bond portfolio	42
State Of Qatar 9,75% 15-6-2030	3.0%
Republic Of Philippines 6,375%	3.1%
Dominican Republic 5,3% 21-1-2041	3.6%
Chile 2,45% 31-01-31	4.2%
Republic Of Colombia 10,375%	4.6%

New investments

No transactions

Investments sold

Fed Republic Of Brazil 4.75% 14-1-2050 Republic Of South Africa 6,25% 8-3-2041

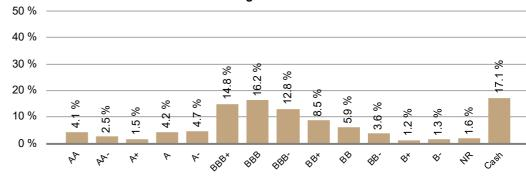
Asset Allocation

Sov EM Usd IG Trad	43.1%
Sov EM Usd HY Trad	17.3%
Corp EM Usd IG Green	9.0%
Sov EM Usd IG Green	6.2%
Corp Dev Usd IG Green	1.8%
Corp EM Usd IG Trad	1.5%
Corp EM Usd HY Green	1.4%
Sov Dev Usd IG Trad	0.9%
Sov EM Usd HY Green	0.9%
Others	0.8%
Cash	17.1%

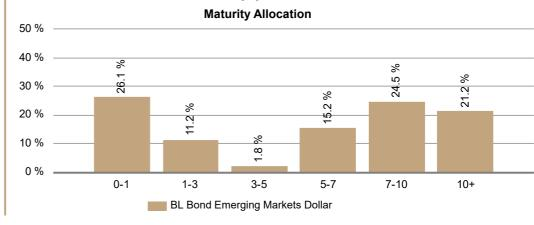
Asset Allocation	
Emerging Markets Government Bonds	67.6%
Asia ex Japan	16.7%
EEMEA	18.0%
Europe	2.8%
Latin America	28.3%
Other	1.8%
Emerging Markets Corporate Bonds	13.7%
Basic Materials	3.7%
Communications	1.4%
Consumer Discretionary	1.8%
Consumer Staples	0.9%
Financial	1.5%
Industrial	1.9%
Utilities	2.5%
Supranational Bonds	0.9%
Microfinance	0.8%
Cash	17.1%
Bond Types	
ESG Optimisation	62.8%
Government Bonds	61.4%
Corporate Bonds	1.5%
Liquid Impact	19.4%
Government Bonds	7.2%
Corporate Bonds	12.2%
Alternative Impact	0.8%
Cash	17.1%

Maturity Breakdown	
<1 years	26.1%
1-3 years	11.2%
3-5 years	1.8%
5-7 years	15.2%
7-10 years	24.5%
>10 years	21.2%
Currency Breakdown	
USD	99.9%
EUR	0.1%
Regional Allocation	
Latin America	31.2%
Asia ex Japan	20.4%
EEMEA	20.3%
Other	4.3%
Europe	4.4%
North America	1.4%
Supranational	0.9%
Cash	17.1%

Rating Allocation



BL Bond Emerging Markets Dollar







In the first quarter of 2025, dollar-denominated emerging market debt saw mixed fortunes. The average spreads of emerging market bonds (EMBI Global Diversified index - JPM EMBIGD) widened by 24 basis points, from 325.45 to 349.28 bp above Treasuries, while average yields fell from 7.86% to 7.78%. This trend is aligned with the good performance of US Treasury debt, where declining yields were fuelled by uncertainties related to Donald Trump's tariff policies.

The debt of emerging market (EM) countries produced mixed performances over the quarter, reflecting idiosyncratic economic and political dynamics. On the economic front, the cycles of falling yields in EMs seem to be coming to an end, stifled by a faltering disinflation process and uncertainties related to US policies, particularly the threat of tariffs. EM domestic bonds are suffering from low yields and the Fed hanging fire, while sovereign credit and corporate debt markets remain vulnerable with spreads deemed too tight in the face of global risks.

Politically, specific events have captured attention: the arrest of the mayor of Istanbul shook the Turkish lira (-10% intraday) and the resignation of the Colombian finance minister weighed on local assets. In terms of valuation, the JPM EMBIGD index recorded a yield of 2.24% over the quarter, driven by investment grade bonds (2.78%). The key takeaways for this first quarter therefore include the persistent outperformance of IG over HY, but also the relative resilience of certain frontier markets such as Mexico and Egypt, despite a nervous global environment.

In the portfolio, we have been gradually reducing risk in terms of duration and credit. The share of cash has been significantly increased.





Investor Type	Clean Share	Share class	Curr.	Income	Mgmt Fees	On-going charges	ISIN	Bloomberg Ticker
Institutional	No	BI	USD	Acc	0.30%	0.64%	LU1484145211	BLBEMBI LX
Retail	No	Α	USD	Dis	0.40%	0.85%	LU1305479310	BLBEMAU LX
Retail	No	В	USD	Acc	0.40%	0.78%	LU1305479401	BLBEMDB LX

Opportunities	Risks
Moderate risk exposure to emerging countries' debt; Active management with a medium- to long-term investment horizon; Investments in issues with stable or improving credit ratings; Close attention paid to reducing downside risk.	Currency risk. The Fund's currency may differ from your reference currency, in which case the final return will depend on the exchange rate between the two currencies. This risk is not taken into account in the indicators shown above; The sub-fund is also exposed to the following major risks, which are not included in the summary risk indicator: Emerging markets risk; As this product provides no protection against market fluctuations, you could lose your entire investment.



The risk indicator assumes you keep the product for 10 years. The actual risk can vary significantly if you cash in at an early stage and you may get back less.





This document has been drawn up by BLI - Banque de Luxembourg Investments ("BLI") and is intended solely for professional investors. It refers directly or indirectly to one or more financial products (the "Financial Product") and constitutes a marketing communication within the meaning of Regulation (ÉU) 2019/1156 of 20 June 2019 on facilitating cross-border distribution of collective investment undertakings.

The economic, financial and non-financial information contained in this document (the "Information") is provided on the basis of the information known at the date of publication and is subject to change without notice. The Information originates (in whole or in part) from sources external to BLI or is based on such sources. BLI believes it has taken reasonable measures to ensure that the Information is accurate and up-to-date as of the date of this document. However, BLI cannot guarantee the accuracy and/or timeliness of the Information.

The Information does not constitute investment advice, an invitation to invest in the Financial Product, or legal or tax advice.

All recipients of this document should be aware that:

- All investments in the Financial Product entail specific risks, which are detailed in the issue document and in the Key Information Document of the Financial Product.
- The past performance of the Financial Product is no quarantee of its future performance. The value of the Financial Product and the income derived from it may rise or fall and investors may not recover their initial investment.
- Any performance data presented in this document does not take into account any commissions, fees or taxes incurred in connection with the subscription or redemption of units in the Financial Product.
- The Financial Product is not managed by reference to a benchmark index.

In general, BLI assumes no responsibility for the future performance of any Financial Product. BLI cannot be held liable for any decisions that a recipient of this document may or may not make on the basis of the Information. Individuals interested in investing in a Financial Product must ensure the suitability of such an investment for their personal situation and seek independent advice, if needed or in case of doubt. They must also consider the characteristics and objectives of the Financial Product, in particular where reference is made to sustainability-related aspects in accordance with Regulation (EU) 2019/2088 of the European Parliament and of the Council of 27 November 2019 on sustainability-related disclosures in the financial services sector. This information is available on BLI's website at www.bli.lu.

Investment in the Financial Product may only be made on the basis of the issue document, the Key Information Document and the most recent annual report or semi-annual report of the Financial Product; these documents are in each case in the version in force at the time the investment decision is made (the "Documents"). The Documents are available free of charge upon request by post addressed to BLI - Banque de Luxembourg Investments, 16, boulevard Royal, L-2449 Luxembourg or by e-mail addressed to info@bli.lu. BLI can also indicate the languages in which each Document is available.

Individuals interested in investing in the Financial Product are informed that a summary of their investor rights is available on BLI's website at:

https://www.banquedeluxembourginvestments.com/en/bank/bli/legal-information

Finally, BLI wishes to emphasise that it may decide at any time to cease marketing the Financial Product, subject to compliance with the applicable legal and regulatory provisions.

This document may not be reproduced, in whole or in part, without the prior written consent of BLI.

BLI - Banque de Luxembourg Investments, a management company approved by the Commission de Surveillance du Secteur Financier Luxembourg (CSSF) . 16, boulevard Royal L-2449 Luxembourg RCS number: B80479.

Specific Information concerning MSCI Data:
All MSCI data is provided "as is". Neither MSCI nor any other party involved in or related to compiling, computing or creating the MSCI data makes any express or implied warranties or representations with respect to such data (or the result to be obtained by the use thereof) and all such parties hereby expressly disclaim all warranties of originality, accuracy, completeness, merchantability or fitness for a particular purpose with respect to any such data. Without limiting any of the foregoing, in no event shall MSCI, any of its affiliates or any third party involved in or related to compiling, computing or creating the data have any liability for any direct, indirect, special punitive, consequential or any other damages (including lost profits) even if notified of the possibility of such damages. No further distribution or dissemination of the MSCI data is permitted without MSCI's express written consent.

Specific Information concerning GICS Data:

The Global Industry Classification Standard ("GICS") was developed by and is the exclusive property and a service mark of MSCI Inc. ("MSCI") and Standard and Poor's, a division of The McGraw-Hill Companies, Inc. ("S&P") and is licensed to use by Banque de Luxembourg S.A.. Neither MSCI, S&P nor any third party involved in making or compiling the GICS or any GICS classifications makes any express or implied warranties or representations with respect to such standard or classification (or the results to be obtained by the use thereof), and all such parties hereby expressly disclaim all warranties of originality, accuracy, completeness, merchantability and fitness for a particular purpose with respect to any of such standard or classification. Without limiting any of the foregoing, in no event shall MSCI, S&P, any of their affiliates or any third party involved in making or compiling the GICS or any GICS classification have any liability for any direct, indirect, special, punitive, consequential or any other damages (including lost profits) even if noticed of the possibility of such damages.

Specific Information for Switzerland:

Legal documentation of the fund may be obtained, free of charge, at the offices of the Swiss representative, CACEIS (Switzerland) S.A.,7-9, Chemin de Précossy, CH-1260 Nyon, Switzerland, in accordance with the provisions of the Swiss Collective Investment Schemes Act of 23 June 2006 ("CISA"). The SICAV has appointed Banque CIC (Suisse) SA, Marktplatz 13, CH-4001 Bâle, Switzerland to act as paying agent for Switzerland. The present document may be distributed to Swiss qualified investors.

Specific Information for France:

The present document may be distributed to French professional investors.